#### **Stone Mastic Asphalt - SMA**








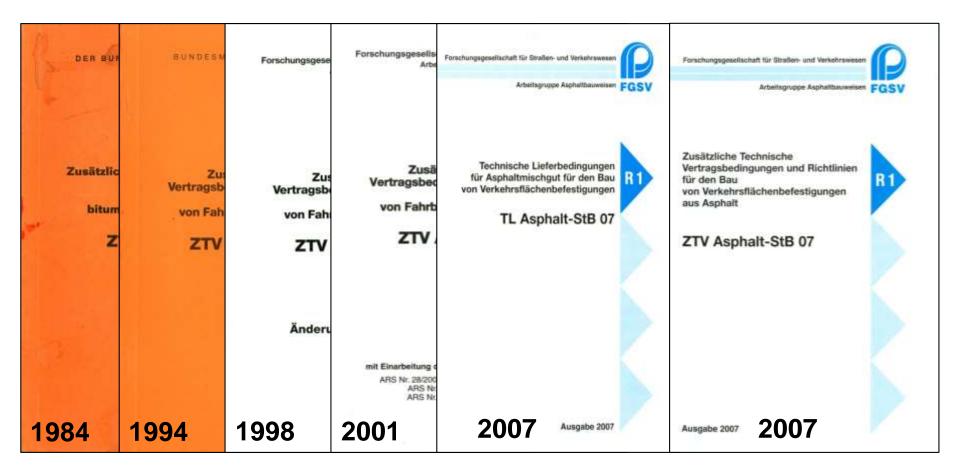


#### **Stone Mastic Asphalt - SMA**









VIATOP®

Das Pellet.







ZTV Asphalt-StB 07/13, German Additional Technical Conditions of Contract and Directives for the Construction of Road Asphalt Pavements, updated according to "ARS 11/2012" published by the Federal Ministry of Transport, Building and Urban Development









TL Asphalt-StB 07/13, German Technical Conditions of Delivery for Asphalt Mixtures for the Construction of Road Pavements, updated according to "ARS 11/2012" published by the Federal Ministry of Transport, Building and Urban Development



Das Pelle



SMA		SMA 11 S	SMA 8 S	SMA 5 S <sup>1</sup>	
Materials					
Aggregates (production size)					
Ratio crushed aggregate surface		C1000; C101; C1001	C1000; C101; C101	Cmovi Csti; Csoi	
Resistance to crushing		Sz <sub>za</sub> / LA <sub>zo</sub>	SZ18 / LA20	SZ <sub>18</sub> / LA <sub>20</sub>	
Resistance to polishing		PSV <sub>specified</sub> (51)	PSV <sub>specified</sub> (51)	PSV <sub>spinstend</sub> (48)	
Minimum part of fine aggregates with 0/2 E <sub>cs</sub> 35	%	100	100	100	
Shape Index (SI)			20		
Flakiness Index (FI)		20			
Aggregate product size		G <sub>r</sub> 85; G <sub>c</sub> 90/10; G <sub>c</sub> 90/15			
Resistance to frost		1	R		

<sup>1</sup> Source: Extract of ZTV BEA-StB 09, German Additional Technical Conditions of Contract and Directives for the constructional maintenance of Road Asphalt Pavements

Composition of Asphalt Mixture				
Aggregate mixture				
Passing sieve 16 mm	% by weight	100		
Passing sieve 11.2 mm	% by weight	90 - 100	100	
Passing sieve 8 mm	% by weight	50 - 65	90 - 100	100
Passing sieve 5.6 mm	% by weight	35 - 45	35 – 55	90 - 100
Passing sieve 2 mm	% by weight	20 - 30	20 - 30	30 - 40
Passing sieve 0.063 mm	% by weight	8 - 12	8 - 12	7 - 12







Binder				
Binder, type and grade		25/55-55 50/70	25/55-55 50/70	45/80-50 50/70 25/55-55
Minimum binder content (factor a) <sup>2</sup>		B 6.7	B 7.3	B 7.4
Stabilizing additive (cellulose fibers)	% by weight	0.3	0.3	0.3
Asphalt Mixture				
Minimum void content Marshall-Specimen		V <sub>mt</sub> 2.5	V <sub>min</sub> 2.5	V_ 2.0

minimum voiu content marshan-specimen	-	V <sub>min</sub> 2:0	V min 210	V 2.0
Maximum void content Marshall-Specimen		V 3.0	V <sub>mat</sub> 3.0	V 3.0
Voids filled with bitumen	%	is to be specified	is to be specified	is to be specified
Proportional rut depth	%	is to be specified	is to be specified	

 $^2$  Factor  $\alpha$  considers the density of the aggregate mixture

Source: Extract of TL Asphalt-StB 07/13, German Technical Conditions of Delivery for Asphalt Mixtures for the Construction of Road Pavements, updated according to "ARS 11/2012" published by the Federal Ministry of Transport, Building and Urban Development

Characteristics of Layer				
Paving thickness	cm	3.5 - 4.0	3.5 - 4.0	1.5 - 2.0
Paving amount	kg/m²	85 - 100	85 - 100	30 - 50
Degree of compaction	%	≥ 9	8.0	≥ 96.0
Void content	Vol%	≤	5.0	≤ 6.0
Gritting material		0.5 – 1.0 kg/m <sup>2</sup> aggregates 1/3 mm (dedusted or lightly bitumenized)		

Source: Extract of ZTV Asphalt-StB 07/13, German Additional Technical Conditions of Contract and Directives for the Construction of Road Asphalt Pavements, updated according to "ARS 11/2012" published by the Federal Ministry of Transport, Building and Urban Development







SMA		SMA 11 S	SMA 8 S	SMA 5 S <sup>1</sup>	
Materials					
Aggregates (production size)					
Ratio crushed aggregate surface		Cinter Cert	C toon; C stat; C stat	Cases Case; Case	
Resistance to crushing		Sz <sub>18</sub> / LA <sub>20</sub>	SZ <sub>18</sub> / LA <sub>20</sub>	SZ <sub>18</sub> / LA <sub>20</sub>	
Resistance to polishing		PSV <sub>specified</sub> (51)	PSV <sub>specified</sub> (51)	PSV <sub>spected</sub> (48)	
Minimum part of fine aggregates with 0/2 E <sub>cs</sub> 35	%	100	100	100	
Shape Index (SI)			20		
Flakiness Index (FI)		20			
Aggregate product size		G, 85; G <sub>c</sub> 90/10; G <sub>c</sub> 90/15			
Resistance to frost	1		Fi		

<sup>5</sup> Source: Extract of ZTV BEA-StB 09, German Additional Technical Conditions of Contract and Directives for the constructional maintenance of Road Asphalt Pavements





Properties	Requirements	Main Influence on
Crushed Surface	C <sub>100/0</sub> (100% crushed surface)	Void content Stability
Hardness	LA <u>&lt;</u> 20	No particle sizes' destruction during compaction
Resistance to Polishing	PSV <u>&gt;</u> 51	Roughness Skid resistance
Shape Index	3:1 (min. 80%)	Void content Degree of filling Compaction degree Stability
Fines	E <sub>cs</sub> 35	Void content Stability
Filler	Limestone	Void content
Oversize/Undersize	See separate chart	Void content Stability





Fraction	Category	Oversize	Undersize
8.0 / 11.2 mm	G <sub>c</sub> 90/10	10 %	10 %
5.6 / 8.0 mm	G <sub>c</sub> 90/10	10 %	10 %
2.0 / 5.6 mm	G <sub>c</sub> 90/10	10 %	10 %
0.0 / 2.0 mm	G <sub>F</sub> 85	15 %	
1.0 / 3.0 mm*	G <sub>c</sub> 90/10	10 %	10 %

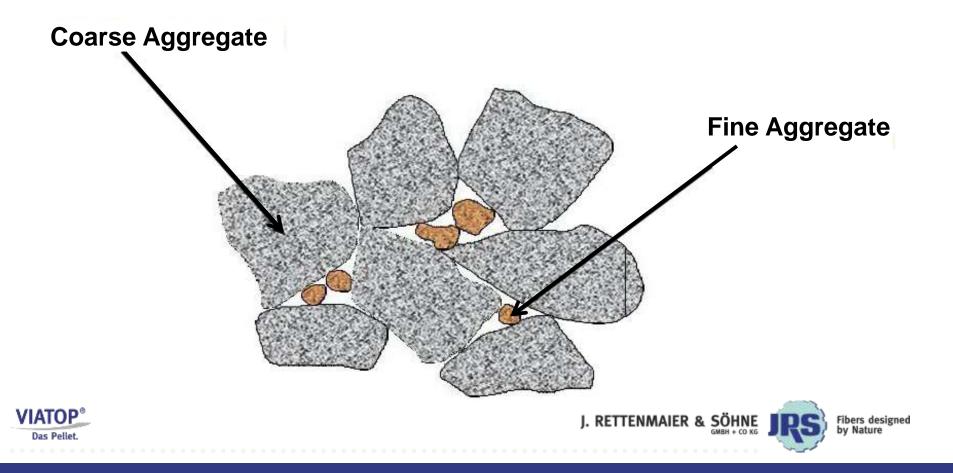
\* Gritting material for early life skid resistance



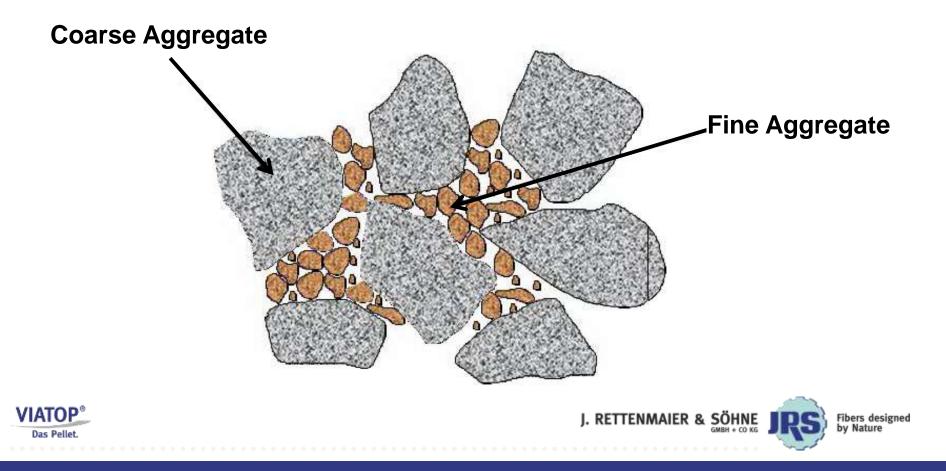




#### **Good Coarse Aggregate Skeleton**



#### **Bad Coarse Aggregate Skeleton**



SMA		SMA 11 S	SMA 8 S	SMA 5 S <sup>1</sup>
Composition of Asphalt Mixture				
Aggregate mixture				ñ
Passing sieve 16 mm	% by weight	100		
Passing sieve 11.2 mm	% by weight	90 - 100	100	
Passing sieve 8 mm	% by weight	50 - 65	90 - 100	100
Passing sieve 5.6 mm	% by weight	35 - 45	35 - 55	90 - 100
Passing sieve 2 mm	% by weight	20 - 30	20 - 30	30 - 40
Passing sieve 0.063 mm	% by weight	8 - 12	8 - 12	7 - 12

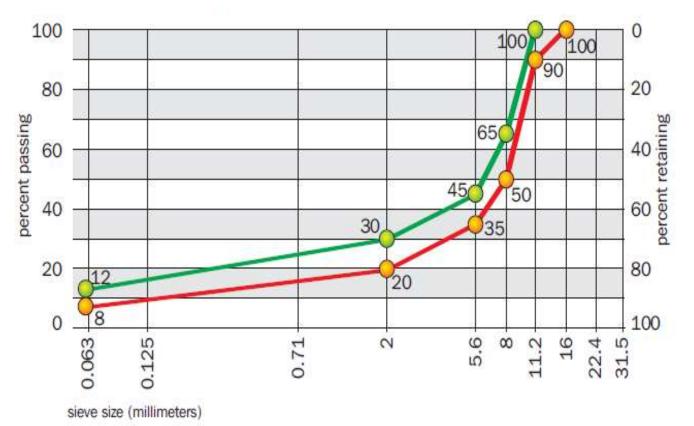
<sup>3</sup> Source: Extract of ZTV BEA-StB 09, German Additional Technical Conditions of Contract and Directives for the constructional maintenance of Road Asphalt Pavements







#### SMA 11 S

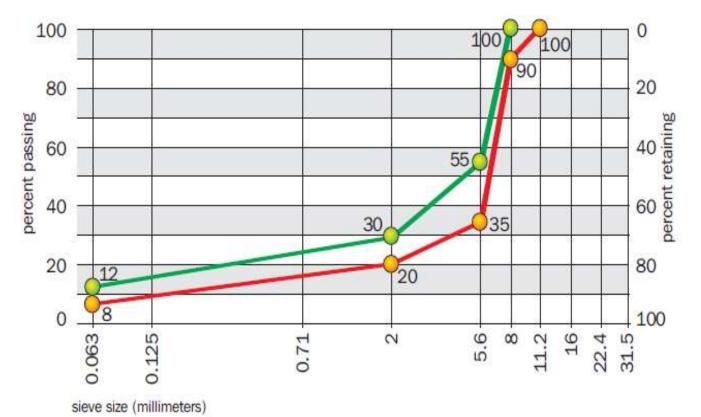








#### SMA 8 S

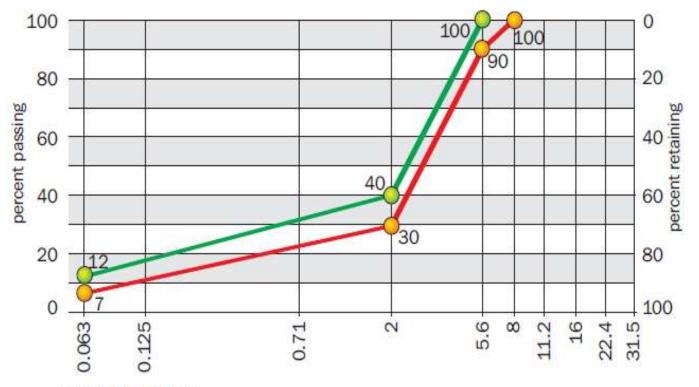








#### SMA 5 S



sieve size (millimeters)







SMA		SMA 11 S	SMA 8 S	SMA 5 S <sup>1</sup>
Binder				
Binder, type and grade		25/55-55 50/70	25/55-55 50/70	45/80-50 50/70 25/55-55
Minimum binder content (factor a) <sup>2</sup>		B <sub>min</sub> 6.7	B <sub>min</sub> 7.3	B <sub>min</sub> 7.4
Stabilizing additive (cellulose fibers)	% by weight	0.3	0.3	0.3

<sup>2</sup>Factor α considers the density of the aggregate mixture

Source: Extract of TL Asphalt-StB 07/13, German Technical Conditions of Delivery for Asphalt Mixtures for the Construction of Road Pavements, updated according to "ARS 11/2012" published by the Federal Ministry of Transport, Building and Urban Development

Characteristics of Layer				
Paving thickness	cm	3.5 - 4.0	3.5 - 4.0	1.5 - 2.0
Paving amount	kg/m²	85 - 100	85 - 100	30 - 50
Degree of compaction	%	≥ 9	8.0	≥ 96.0
Void content	Vol%	≤	5.0	≤ 6.0
Gritting material		0.5 – 1.0 kg/m <sup>2</sup> aggregates 1/3 mm (dedusted or lightly bitumenized)		

Source: Extract of ZTV Asphalt-StB 07/13, German Additional Technical Conditions of Contract and Directives for the Construction of Road Asphalt Pavements, updated according to "ARS 11/2012" published by the Federal Ministry of Transport, Building and Urban Development





				<u>^</u>	
SMA		SMA 11 S		SMA 8 S	SMA 5 S <sup>1</sup>
Materials					
Aggregates (production size)	5.5				
Ratio crushed aggregate surface		Currie Curri Curri		Canal Cast Cast	Current Cartal Cast
Resistance to crushing	1.0	St_ /LA	1.0	SZ, /LA,	SZ_/LA_
Resistance to polishing		PSV		PSV,	PSV (48)
Minimum part of fine aggregates with 0/2 E <sub>cs</sub> 35	%	100		100	100
Shape Index (SI)				20	
Flakiness Index (FI)	5 1			20	
Aggregate product size			α,	85: G, 90/10; G, 90/15	
Resistance to frost				F.	

<sup>1</sup>Source: Extract of ZTV BEA-StB 09, German Additional Technical Conditions of Contract and Directives for the constructional maintenance of Road Asphat Pavements.

Composition of Asphalt Mixture				
Aggregate mixture		وأحصيت المراجع	11 (I)	
Passing slove 16 mm	% by weight	100		
Passing sieve 11.2 mm	% by weight	90 - 100	100	
Passing sieve 8 mm	% by weight	50 - 65	90 - 100	100
Passing sleve 5.6 mm	% by weight	35 - 45	35 - 55	90 - 100
Passing slove 2 mm	N by weight	20 - 30	20 - 30	30 - 40
Passing sieve 0.063 mm	% by weight	8 - 12	8 - 12	7 - 12

Binder Binder, type and grade		25/55-55 50/70	25/55-55 50/70	45/80-50 50/70 25/55-55
Misimum binder content (factor 0) <sup>4</sup>		<b>L_ 6.7</b>	8_7.3	B., 7.4
Stabilizing additive (cellulose fibers)	S by weight	0.3	0.3	0.3
Asphalt Mixture				
Minimum vold content Marshall-Specimen		V_ 2.5	V., 2.5	V., 2.0
Maximum void content Marshall-Specimen		V 3.0	V3.0	V 3:0
/olds filled with bitumen	34	is to be specified	is to be specified	is to be specified
Proportional rut depth	N	is to be specified	is to be specified	

\*Factor a considers the density of the aggregate mixture

Source: Extract of TL Auphalt-StB 07/13, German Technical Conditions of Delivery for Asphalt Mixtures for the Construction of Road Pavements, updated according to "ARS 11/2012" published by the Federal Ministry of Transport, Building and Urban Development







# **Paving and Compaction - Gritting**



Chippings 1 to 3 mm 0.5 – 1.0 kg/m<sup>2</sup>







Fibers designed by Nature









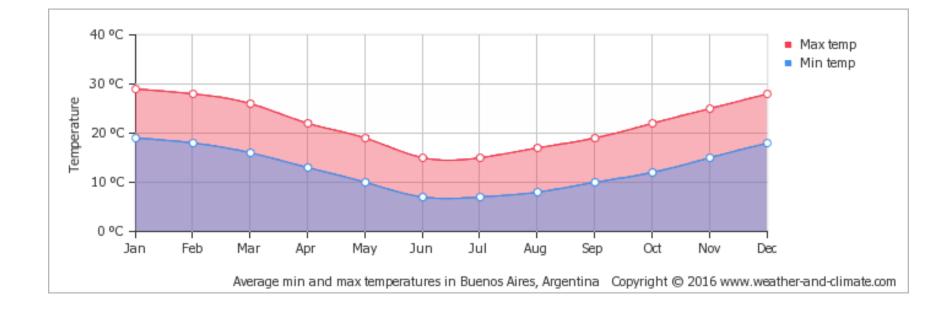








# Argentina







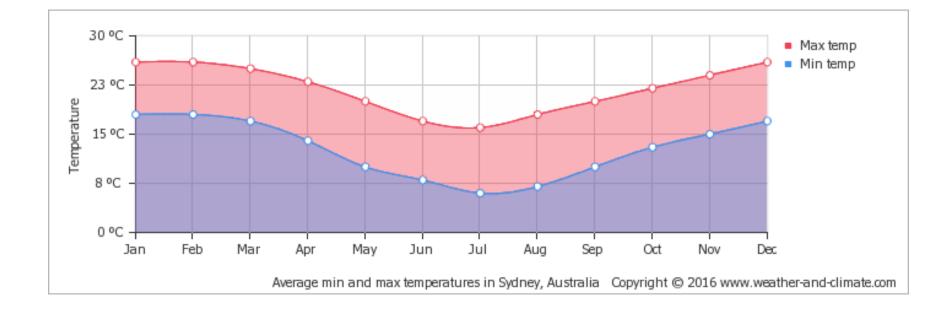






Fibers designed by Nature

#### Australia















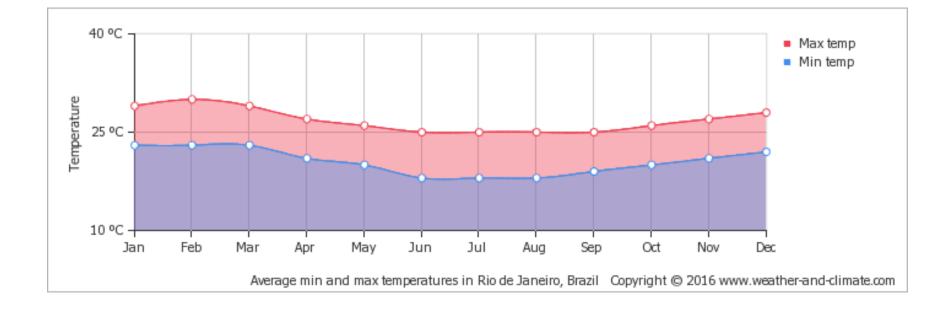






Fibers designed by Nature












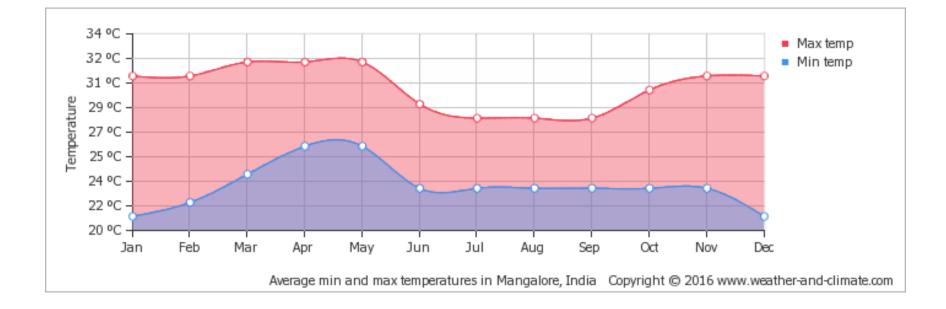
























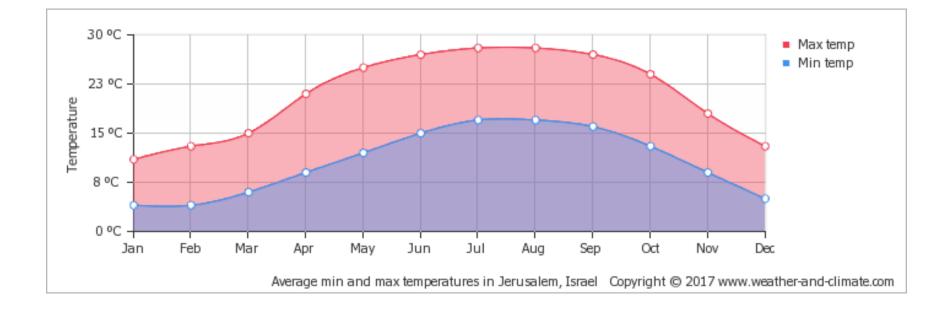

































For road construction engineers, connections between two islands separated by saltwater have always been a big challenge. Careful and sophisticated planning is essential, as is choosing the best material to ensure that this connection is long lasting and safe.

In Korea, the engineers who designed the Seohae Grand Bridge which connects the island of Pyongtaek (Gyeonggi-do) with Dangjin (Chungcheongnam-do) at mainland South Korea, conducted extensive studies, and finally decided to use SMA with **VIATOP**<sup>®</sup> as the best solution for the surface layer for this important connection.

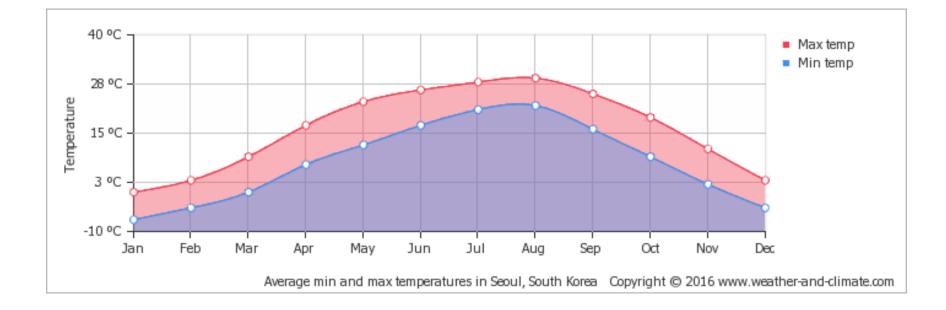
Today, after 16 years in service they have received confirmation that their decision was the correct one, as the surface layer of SMA with **VIATOP**<sup>®</sup> is still there, and still offers an excellent performance.





















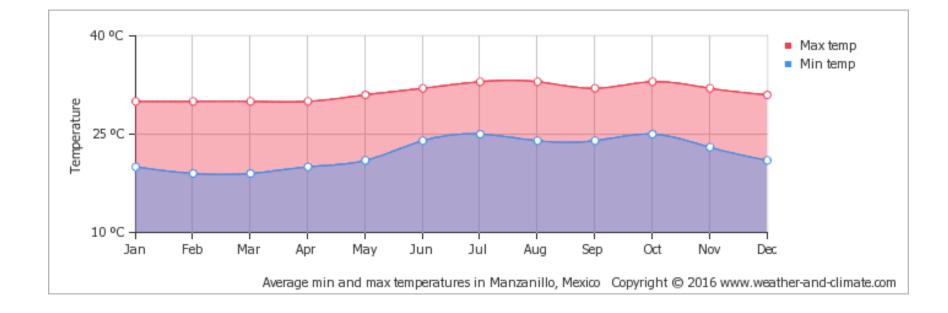








#### Mexico































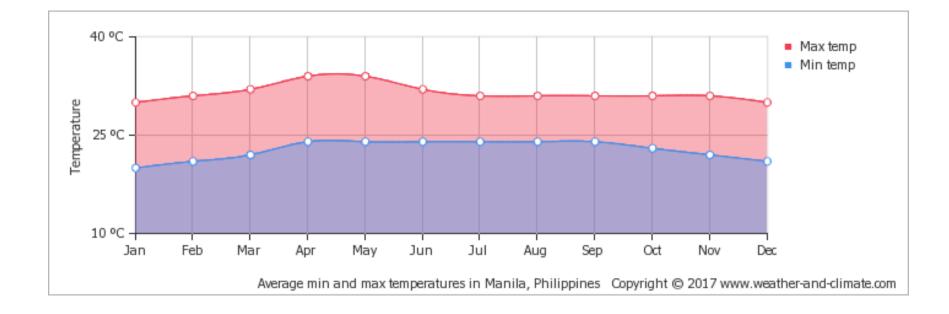








# Philippines






















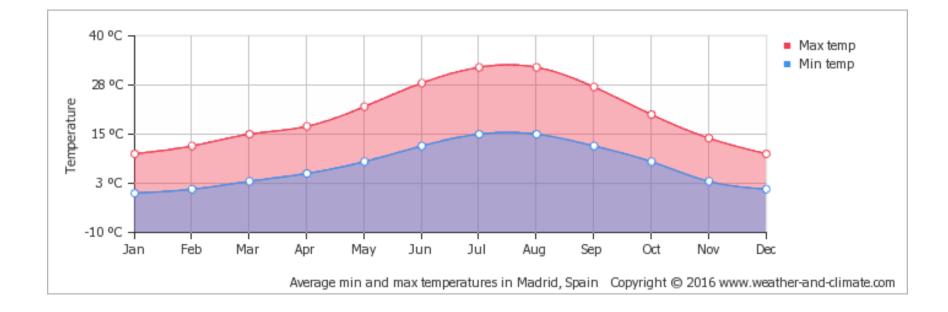



















Spain has two basic climatic areas:

- The coasts (both Mediterranean and Atlantic): average minimum temperatures around 10 °C, and average maximum temperatures around 30-35 °C
- The inside with a mild continental climate with cold winters: average minimum temperatures around -5 °C, and average maximum temperatures around 40 °C (this is the case of Madrid)













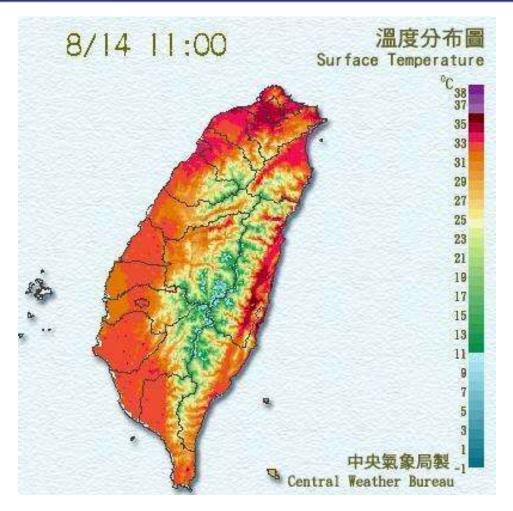








#### Taiwan

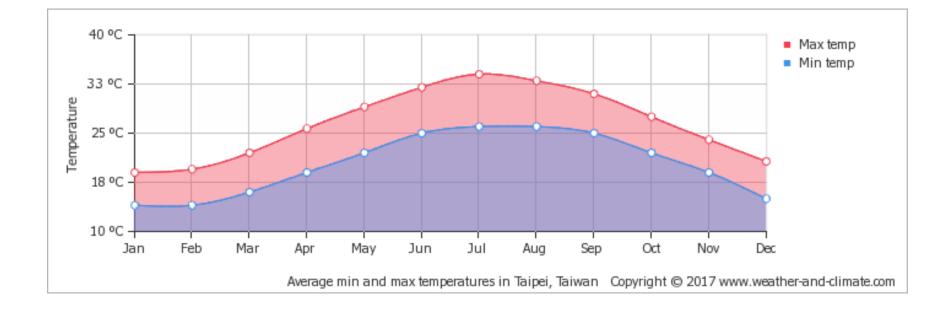








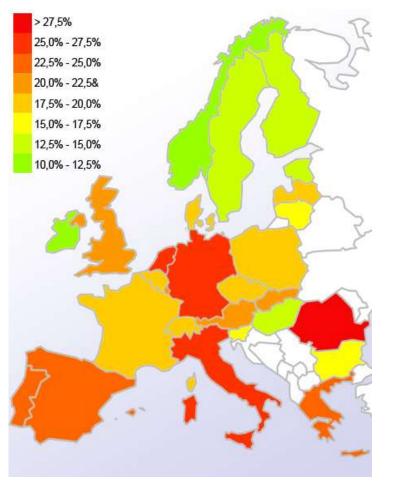
#### Taiwan





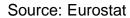


#### Noise



#### Percentage of population suffering from noise









# **Combining PA and SMA**

# PA

# **SMA plus**




- Process reliable
- Easy to apply and to handle
- Simple drainage system
- Longer life time (x -> 20 years)
- Lower life-cycle costs
- Noise reduction







#### **Noise Reducing SMA**







SMA plus	SMA plus 8	SMA plus 5
Materials		
Aggregates (production size)		
Ratio crushed aggregate surface	C 100/0; C 15/1; C 90/1	C100/0; C95/1; C90/1
Resistance to crushing	SZ 18 / LA20	SZ <sub>18</sub> / LA <sub>20</sub>
Resistance to polishing	PSV specified (51)	PSV specified (51)
Minimum part of fine aggregates 0/2 with Ecs 35	100	100

Composition of Asphalt Mixture			
Aggregate mixture			
Passing sieve 11.2 mm	% by weight	100	
Passing sieve 8 mm	% by weight	90 - 100	100
Passing sieve 5.6 mm	% by weight	20 - 30	85 - 100
Passing sieve 2 mm	% by weight	15 - 20	20 - 30
Passing sieve 0.063 mm	% by weight	6 - 8	7 - 10







Binder			
Binder, type and grade		40/100-65 45/80-50 (25/55-55)	40/100-65 45/80-50 (25/55-55)
Minimum binder content <sup>1</sup> (factor α)	% by weight	B <sub>min</sub> 6.6	B <sub>min</sub> 7.0
Binder volume	Vol%	is to be specified	is to be specified
Stabilizing additive (cellulose fibers)	% by weight	≥ 0.3	≥ 0.15
$^{\scriptscriptstyle 1}$ factor $\alpha$ considers the density of the aggreg	gate mixture		
Asphalt Mixture			
Minimum void content Marshall-Specimen	Vol%	V <sub>min</sub> 9.0	V <sub>min</sub> 9.0
Maximum void content Marshall-Specimen	Vol%	V <sub>max</sub> 11.0	V <sub>max</sub> 11.0
Voids filled with bitumen	%	is to be specified	is to be specified
Proportional rut depth	%	is to be specified	is to be specified
Characteristics of Layer			
Paving thickness	cm	2.5 - 4.0	2.0 - 3.0
Degree of compaction	%	≥ 97.0	≥ 97.0
Void content	Vol%	9.0 - 14.0	9.0 - 14.0
Eveness (4 m section of measurements)	mm	≤ 3	≤ 3

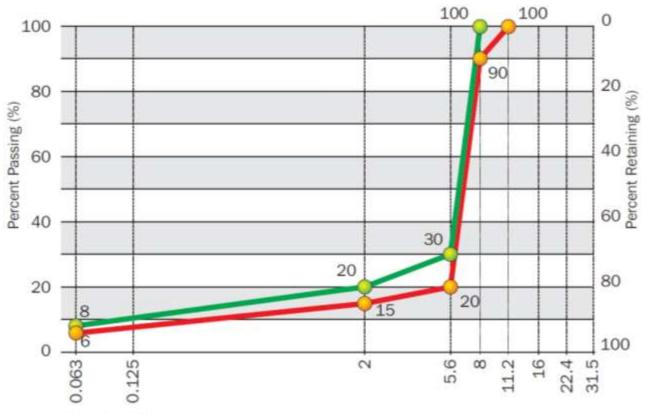


Source: Extract of E LA D, FGSV 2014

J. RETTENMAIER & SÖHNE



#### SMA plus 8



Sieve Size (mm)

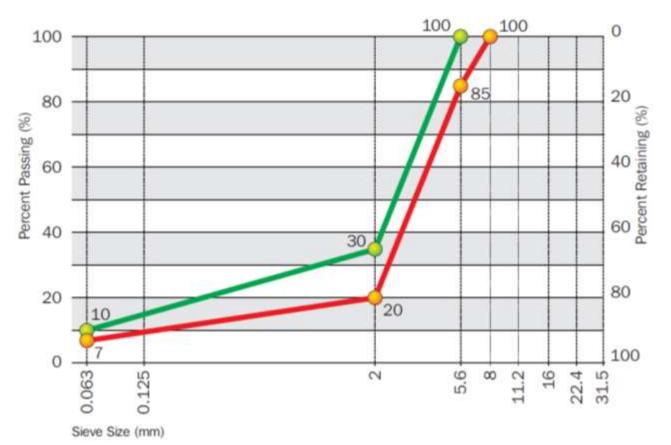
VIATOP<sup>®</sup>

Das Pellet





#### SMA plus 5

















































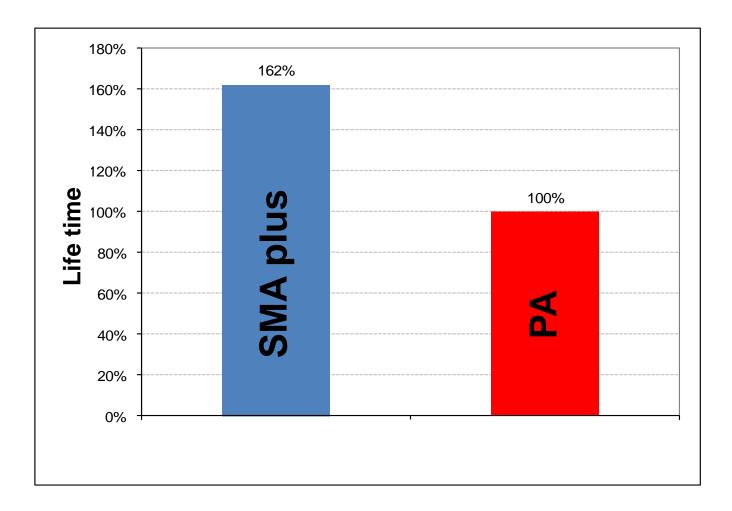
# **Noise Reducing Asphalt Pavements**

	PA 8	SMA plus 8
Special requirements for	Yes	No
aggregates	PSV (min. 53)	PSV (min. 51)
	SI 3:1 min. 92%	SI 3:1 min. 80%
Binder	40/100-65 A	40/100-65 A
Bindercontent	≥ 6.5%	≥ 6.6%
Fibers	≥ 0.5 % by weight	≥ 0.3 % by weight
Evenness binder course	≤ 3 mm	≤ 4 mm
Binder course	AC 22 B S, AC 16 B S	AC 16 B S
	AC 16 B S - Typ SMA	SMA 16 B C
Tack coat	2,000 g/m²	350 – 500 g/m²
Layer thickness	4.5 – 5.5 cm	2.5 – 3.5 cm
Initial costs incl. tack coat	€ 15.00 / m²	€ 6.50 / m²
Life time	8 – 10 years	14 – 16 years

















































### **SMA Binder Course**







### **Current Situation in Germany**

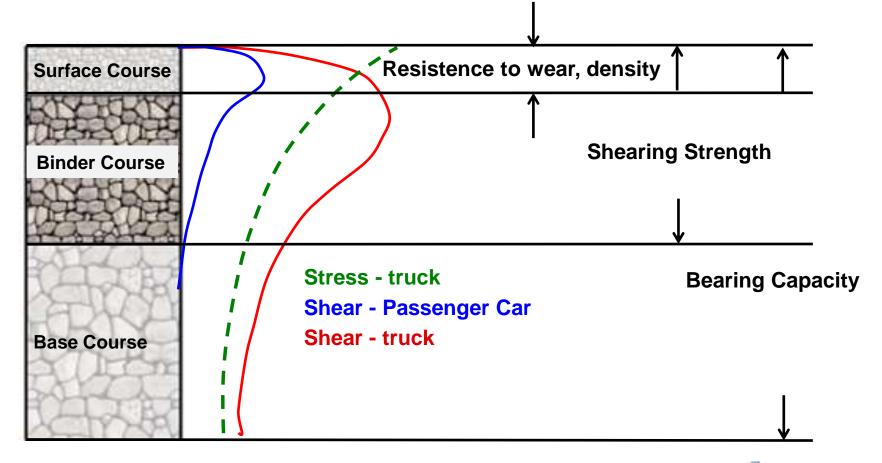









### **Distribution Of Loads**









































SMA B C		SMA 22 B C	SMA 16 B C
Materials			
Aggregates (production size)			
Ratio crushed aggregate surface		C 100/0; C 95/1; C 90/1	C100/0; C95/1; C90/1
Resistance to crushing		SZ <sub>18</sub> / LA <sub>20</sub>	SZ18 / LA20
Minimum part of fine aggregates 0/2 with Ecs 35	%	100	100

Composition of	Asphalt Mixture			-
Aggregate mixt	ure			
Passing sieve	31.5 mm	% by weight	100	
Passing sieve	22.4 mm	% by weight	90 - 100	100
Passing sieve	16 mm	% by weight	65 - 75	90 - 100
Passing sieve	11.2 mm	% by weight	50 - 60	63 - 73
Passing sieve	8 mm	% by weight		46 - 56
Passing sieve	2 mm	% by weight	23 - 28	25 - 30
Passing sleve	0.063 mm	% by weight	6 - 10	6 - 10







SMA B C		SMA 22 B C	SMA 16 B C
Asphalt Mixture			
Minimum void content Marshall-Specimen	Vol%	V <sub>min</sub> 3.0	V <sub>min</sub> 3.0
Maximum void content Marshall-Specimen	Vol%	V <sub>max</sub> 4.0	V <sub>max</sub> 4.0
Binder volume	Vol%	is to be specified	is to be specified
Voids filled with bitumen	%	is to be specified	is to be specified
Proportional rut depth	%	PRD <sub>AF</sub> 5.0	PRD <sub>a</sub> , 5.0

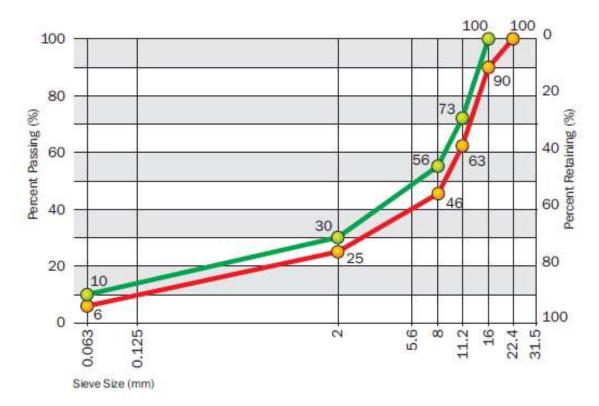
( ... ) in exceptions







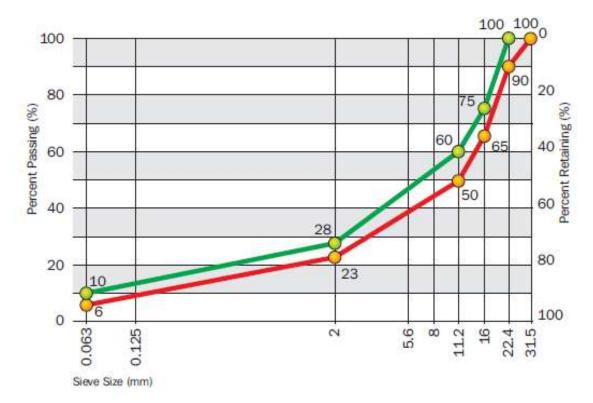
#### **SMA 16 B C**







#### **SMA 22 B C**









# Characteristics of Layer Asphalt Binder Courses SMA B C

SMA B C		SMA 22 B C	SMA 16 B C
Characteristics of Layer			
Paving thickness	cm	9.5 - 12.0	6.0 - 9.5
Degree of compaction	%	≥ 98.0	≥ 98.0
Void content	Vol%	1.5 - 5.5	1.5 - 5.5


















































# Do it right or just don't do it!